



MOP – Install HVAC onto DDB Enclosure

Scope: The following method of procedure describes the exact steps needing to be taken to mount the 110v air conditiong unit to to cutout on the enclosure. This MOP applies to the 5G and 5G Micro models of enclosure.

Your HVAC unit comes with the following parts for you to install:

- Sasket to be applied to the unit; the gasket is provided by the air conditioner manufacturer and included inside of the air conditioner shipping container.
- ➤ Hardware for mounting the air conditioner to the enclosure cutout








MOP – Install HVAC onto DDB Enclosure







MOP – Install HVAC onto DDB Enclosure

